



Tools
Scissors
Paste, or woodwork glue
Stencil pen, or bodkin
Ruler
,

Notation Key		
	Scissors line	
	Mountain fold	
	Valley fold	
4	Glue spot	
A1, B1	Parts No.	

The Assembly instructions are divided into four blocks: A (head), B (arms, body), C (legs), and D (tree branch, display stand). Follow the instructions for each block to assemble your koala.

<Caution>

- * Keep scissors and glue away from small children.
- * Be careful not to cut your fingers when using scissors.

- Mammalia Diprotodontia Phascolarctidae
- Length: Approx. 60 to 85cm (approx. 1.9 to 2.7 feet)
- Weight: Approx. 6 to 14kg (approx. 13 to 30 lbs)
- Habitat: Australia

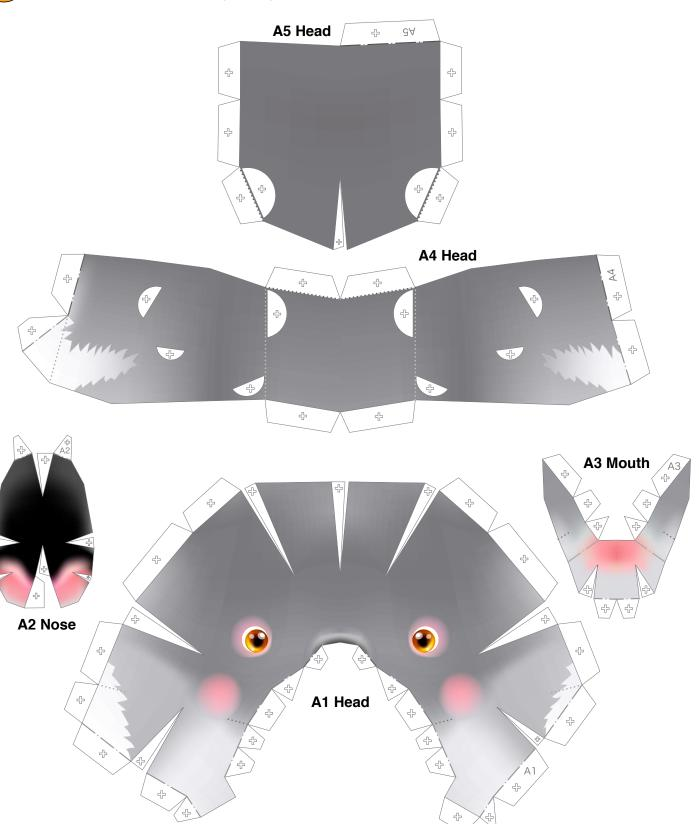
Koalas are marsupials belonging to the phascolarctidae family. They are native to Australia and spend most of their time in treetops, feeding on eucalyptus leaves. A diet of mainly eucalyptus leaves does not contain enough nutrition to support vigorous activity, so koalas spend most of the day (around 20 hours) asleep, conserving their energy. They gain necessary fluids from the eucalyptus leaves they eat, so they rarely need to drink water. The name "koala" is believed to mean "does not drink water" in an aboriginal language. Being marsupials, female koalas bring up their young in a pouch in their belly, keeping them safe inside for about six months.







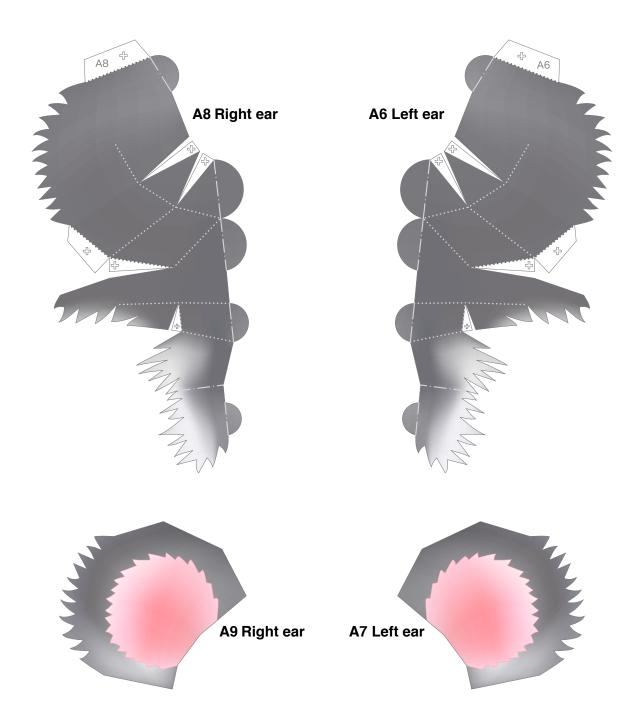
Refer to Assembly Instructions: Page1 / Page2.



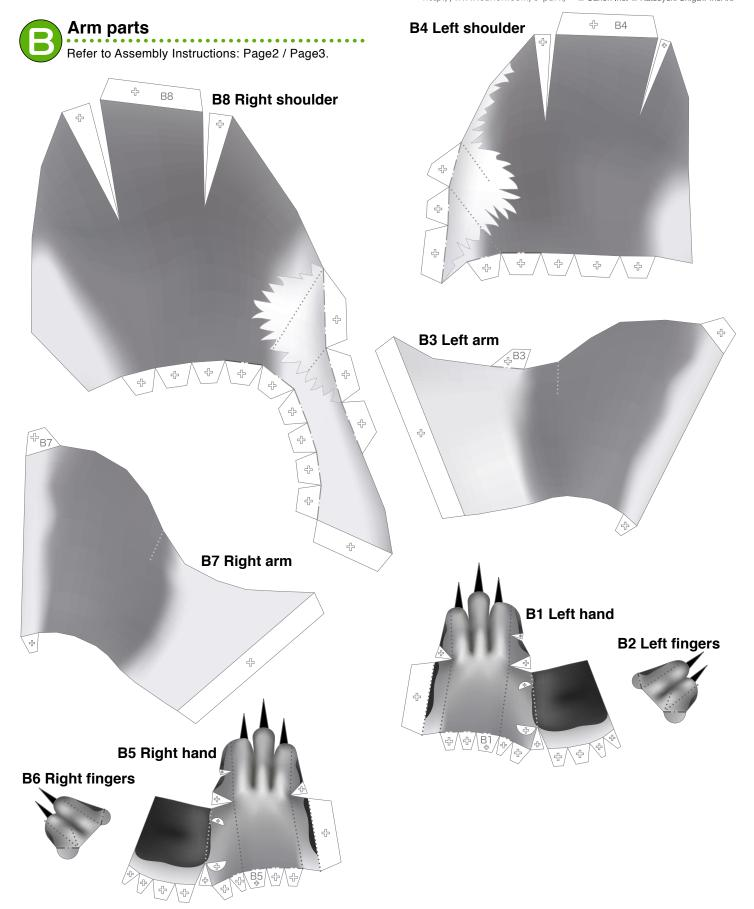




Refer to Assembly Instructions: Page2.

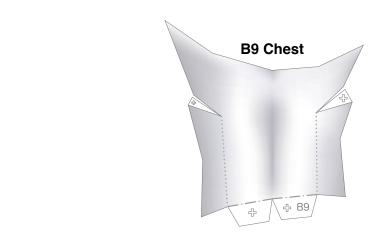


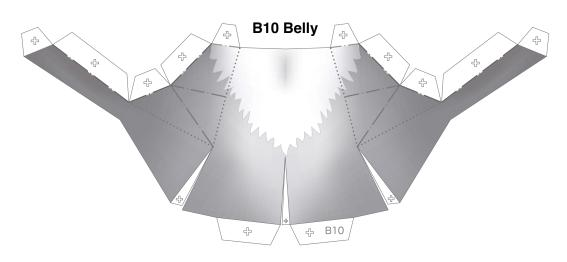
http://www.canon.com/c-park/ © Canon Inc. © Katsuyuki Shiga(PinoArt)

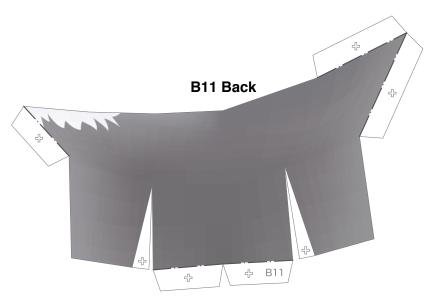
















Refer to Assembly Instructions: Page3.



